

Disclaimer



By reading this presentation (the "Presentation"), you agree to be bound by the following limitations:

This presentation does not constitute a prospectus, placement document, offering circular or offering memorandum under the REIT regulations or any other applicable law in India or in any other jurisdiction. No offer or invitation or recommendation or solicitation or inducement is being made through this presentation to the unitholders or any other person within or outside India to buy or sell any units or securities including any units or securities of: (a) Brookfield India REIT; (b) the SPVs; (c) The Target Entity; (d) Target Subsidiaries (e) any sellers in relation to the transactions; (f) the sponsor or any of the subsidiaries of the sponsor or any member of the sponsor group; (g) the manager; or (h) the trustee. There is currently a single class of units and the units proposed to be issued in the institutional placement shall rank pari passu with the existing listed units.

Neither this presentation nor the units have been recommended or approved by the SEBI or any stock exchange in India nor does the SEBI or any stock exchange in India guarantee the accuracy or adequacy of the contents of this presentation.

If we should at any time commence an offering of units, debentures, or any other securities/ instruments of Brookfield India REIT, any decision to invest in any such offer to subscribe for or acquire units, debentures, or any other securities/ instruments of Brookfield India REIT, must be based wholly on the information contained in an offer document or offering circular (including the risk factors mentioned therein) issued or to be issued in connection with any such offer and not on the contents hereof. Any prospective investor investing in such invitation, offer or sale of securities by Brookfield India REIT should consult its own advisors before taking any decision in relation thereto.

These materials are not an offer of units for sale into the united states or any other jurisdiction. Any units referred to herein have not been and will not be registered under the US Securities act of 1933, as amended, and may not be offered or sold in the United States, except pursuant to an applicable exemption from registration. No public offering of units is being made in India, the united states or any other jurisdiction.

This Presentation is for information purposes only without regard to specific objectives, financial situations or needs of any particular person and should not be disclosed, reproduced, retransmitted, summarized, distributed or furnished, in whole or in part, to any other person or persons. The Manager does not assume responsibility to publicly amend, modify or revise any statements in this Presentation on the basis of any subsequent development, information or events, or otherwise. This Presentation comprises information given in summary form and does not purport to be complete. For ease and simplicity of representation, certain figures may have been rounded. Neither the Manager nor any of its affiliates make any representation or warranty, express or implied, as to, and do not accept any responsibility or liability with respect to, any loss, howsoever, arising from any use or reliance on this Presentation or its content or otherwise arising in connection therewith. Unless otherwise stated in this Presentation, the information contained herein is based on management information as it exists as of date/date indicated and estimates. The information contained herein is subject to change without notice and past performance is not indicative of future results. No representation, warranty or undertaking, express or implied is made or assurance given that such statements, views, projections or forecasts, if any, are correct or that any objectives specified herein will be achieved

This Presentation contains certain "forward looking statements". All such forward-looking statements are subject to certain risks and uncertainties that could cause actual results to differ materially from those contemplated by the relevant forward-looking statement. Such forward-looking statements are made based on the Manager's current expectations or beliefs as well as assumptions made by, and information currently available to the Manager. By their nature, forward-looking statements involve risk and uncertainty because they relate to events and depend on circumstances that will occur in the future. There may be additional material risks that are currently not considered to be material or of which Brookfield India REIT and any of its representatives are unaware. Factors that could cause actual results to differ materially from those set forward in the forward-looking statements or information include but are not limited to: general economic conditions, changes in interest and exchange rates, availability of equity and debt financing and risks particular to underlying portfolio company investments. There is no guarantee that Brookfield India REIT will be able to successfully execute all or any future deals, projects or exit strategies, achieve leasing plans, secure debt or receive development approvals. Industry experts may disagree with the assumptions used in presenting the projected results. Any changes to assumptions could have a material impact on projections and actual returns on unrealized investments will depend on, among other factors, future operating results, the value of the assets and market conditions at the time of disposition, legal and contractual restrictions on transfer that may limit liquidity, any related transaction costs and the timing and manner of sale, all of which may differ from the assumptions and circumstances on which the valuations used in the prior performance data contained herein are based. Accordingly, the actual realized returns on unrealized investments may differ materia

Any changes to assumptions could have a material impact on projections and actual returns. Actual returns on unrealized investments will depend on, among other factors, future operating results, the value of the assets and market conditions at the time of disposition, legal and contractual restrictions on transfer that may limit liquidity, any related transaction costs and the timing and manner of sale, all of which may differ from the assumptions and circumstances on which the valuations used in the prior performance data contained herein are based. Accordingly, the actual realized returns on unrealized investments may differ materially from the returns indicated herein.

In considering investment performance information contained herein, you should bear in mind that past performance is not necessarily indicative of future results and there can be no assurance that comparable results will be achieved, that an investment will be similar to the historic investments presented herein (because of economic conditions, the availability of investment opportunities or otherwise), that targeted returns, diversification or asset allocations will be met or that an investment strategy or investment objectives will be achieved. Any information regarding prior investment activities and returns contained herein has not been calculated using generally accepted accounting principles and has not been audited or verified by an auditor or any independent party. Nothing contained herein should be deemed to be a prediction or projection of future performance.

Certain of the information contained herein is based on or derived from information provided by independent third party sources. While we believe that such information is accurate as of the date it was produced and that the sources from which such information has been obtained are reliable, we do not guarantee the accuracy or completeness of such information, and has not independently verified such information or the assumptions on which such information is based. This document is subject to the assumptions (if any) and notes contained herein.

The information in this Presentation does not take into account your investment objectives, financial situation or particular needs and nothing contained herein should be construed as legal, business or tax advice. Each prospective investor should consult its own attorney, business adviser and tax advisor as to legal, business, tax and related matters concerning the information contained herein.

Acquisition of a High-Quality Commercial Portfolio



Dominant grade A properties in Delhi-NCR, designed and built to high specifications







KEY PORTFOLIO METRICS Rs 65,041 Million **GAV ACQUISITION** Rs 60,000 Million **PRICE OPERATING** 3.3 MSF **AREA COMMITTED** 91% **OCCUPANCY IN-PLACE Rs 140 PSF RENT**

WALE

4.8 Years

Transaction Summary



Brookfield India REIT has signed binding agreements to acquire a 50%⁽¹⁾ stake in a 3.3 MSF commercial portfolio, primarily located in Delhi-NCR, from Bharti Group for a total consideration of Rs c.12,280 Million, which will be discharged through a preferential issue⁽²⁾ to Bharti Group at Rs 300 per unit



- Acquisition of 50% interest in high quality 3.3 MSF fully operating portfolio ("Target Assets") comprising of:
 - i. Worldmark Delhi (62% GAV): 1.5 MSF, best-in-class property in Delhi leased to marquee tenants
 - ii. Airtel Center (19% GAV): 0.7 MSF, build to suit property for Bharti Airtel Limited in Gurugram CBD
 - iii. Worldmark Gurugram (15% GAV): 0.8 MSF, recently built mixed-use asset in Gurugram SBD
 - iv. Pavilion Mall (4% GAV): 0.4 MSF, dominant retail mall in Ludhiana, Punjab
- Acquisition Price: Rs 60,000 Million on a 100% ownership basis, implying 8.4% / 9.3% cap rate on FY2025 / FY2026 NOI⁽³⁾
- <u>Equity Consideration</u>: Rs 12,279 Million for 50% stake; consideration will be discharged through a preferential allotment of 40.93 Million units to the Bharti Group, at Rs 300 per unit
- 2 Key Deal Terms
- <u>Aligned Partner</u>: Brookfield Group will continue to own the remaining stake that it purchased in March 2022; Brookfield India REIT will have a ROFO to acquire the 50% stake and consolidate to 100% ownership⁽⁴⁾
- <u>Cornerstone Unitholder</u>: Bharti Group, a large diversified conglomerate, will become second largest unitholder in Brookfield India REIT with an ownership stake of 8.53% locked-in for 1 year
- <u>Airtel Center Leases</u>: Bharti Airtel Limited will provide 2-year fresh lock-in till Apr 30, 2026. SPV that owns Airtel Center has a backstop on 100% rentals from Bharti Realty Ltd. till Mar 31, 2028
- D: '' (' T
- Scale: The transaction will increase the Operating Area by 16% and Consolidated GAV by 22%
 - <u>Diversification</u>: The transaction will also reduce the top 5 tenant concentration to 24%, while increasing the share of Commercial/IT Park assets from 34% to 46% (as % of Consolidated GAV)
 - Accretion: The transaction is expected to increase the NDCF per unit by 1.1% and NAV by 0.9%

Note: This document has to be read along with "Definitions" of the Transaction Document. All operating and financial metrics presented in this document are as of / for the twelve months ended March 31, 2024, unless otherwise indicated. For the purpose of presentation of Pro-forma Information, operating and financial metrics for the Target Assets are considered on a 100% basis, unless otherwise indicated. This investment will be recorded as "Equity Accounted Investment" in the consolidated financial.

- (1) Currently Bharti Group owns 49% stake in the Target Assets; prior to Acquisition of the Target Assets by Brookfield India REIT, Bharti Group will subscribe to additional stake to achieve 50% ownership in the Target Assets.
- 2) Preferential Issue is subject to Unitholder approval.

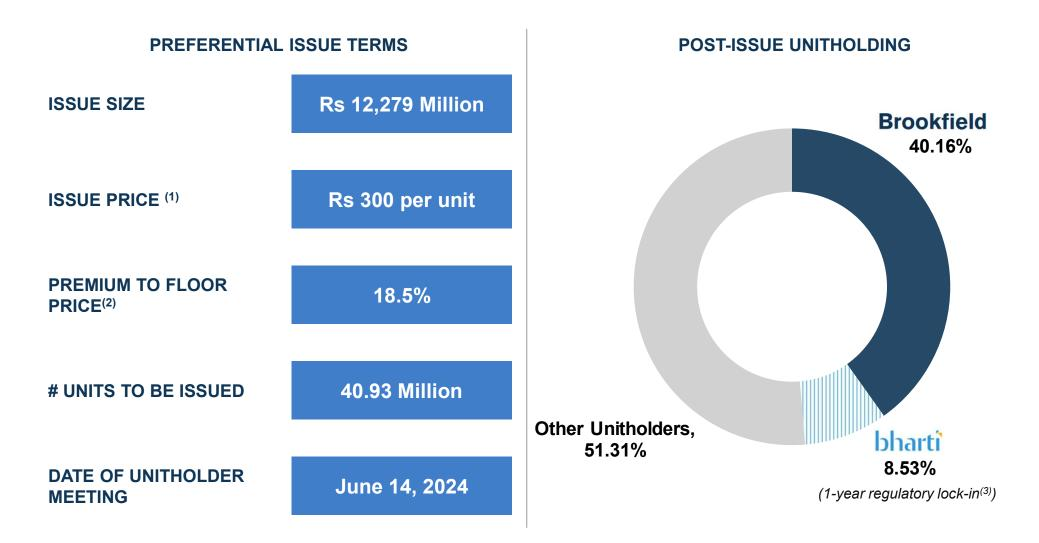
Benefits

- Based on NOI estimate in the independent valuation done by L.Anuradha, an IBBI registered valuer.
- (4) ROFO to commence from Apr'26 upon expiry of Brookfield Group's regulatory lock-in.

Preferential Issue



The consideration to Bharti Group will be discharged through a preferential issue⁽¹⁾ at Rs 300 per unit, leading to 8.53% Post Acquisition stake in Brookfield India REIT



Preferential issue is subject to Unitholder approval.

²⁾ Floor price of Rs 253.16 per unit is calculated based on the SEBI guidelines governing pricing of preferential issuance.

^{(3) 1} year lock-in to be from allotment date for the units.

Addition of Complementary Properties



Highly occupied modern assets with marquee front office tenancy

	Operating	Leased Area	Committed	WALE In-place Rent		GAV ⁽¹⁾
Asset	Area (in MSF)	(in MSF)	Occupancy (%)	(Yrs.)	(Rs PSF)	(Rs Billion)
Worldmark Delhi	1.5	1.3	90%	4.0	Rs 202	Rs 40
Airtel Center ⁽²⁾	0.7	0.7	100%	4.0	115	12
Worldmark Gurugram	0.8	0.6	86%	7.4	87	10
Pavilion Mall	0.4	0.3	87%	4.2	56	3
Target Assets (100%)	3.3	3.0	91%	4.8	Rs 140	Rs 65

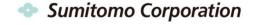
MARQUEE FRONT OFFICE TENANCY



Ernst & Young











BrookfieldProperties





¹⁾ Based on the independent valuation by L.Anuradha, an IBBI registered valuer, on a 100% basis.

Airtel Center is 100% leased to Bharti Airtel Limited and its affiliates. As a condition precedent to Brookfield India REIT's acquisition, Bharti Airtel Limited will provide 2-year fresh lock-in till April 30, 2026. SPV that owns Airtel Center has a backstop on 100% rental from Bharti Realty Ltd. till 31st March 2028.

New Acquisition | Increased Scale



The acquisition will increase Consolidated GAV by 22% and Economic Occupancy by 50 bps

	At IPO (Mar-21)	CURRENT PORTFOLIO	PRO-FORMA PORTFOLIO	
CONSOLIDATED GAV	Rs 115 B	Rs 292 B	Rs 357 B	
LTV ⁽¹⁾	18.1%	34.3%	35.6%	
OPERATING AREA	10.3 MSF	20.9 MSF	24.2 MSF	1
ECONOMIC OCCUPANCY (2)	87%	87%	88%	
IN-PLACE RENT (PSF / MONTH)	Rs 65 PSF	Rs 84 PSF	Rs 92 PSF	
WALE	6.5 Yrs.	4.8 Yrs.	7.2 Yrs.	
SHARE OF TOP 5 TENANTS	59%	29%	24%	

⁽¹⁾ Calculated using third party external borrowings (excluding GIC shareholder instruments). In Pro-forma Portfolio we have considered stake adjusted (50%) value of Target Assets and Debt. Consolidated LTV for current and Pro-forma portfolio shall be 38.3% and 39.2% respectively.

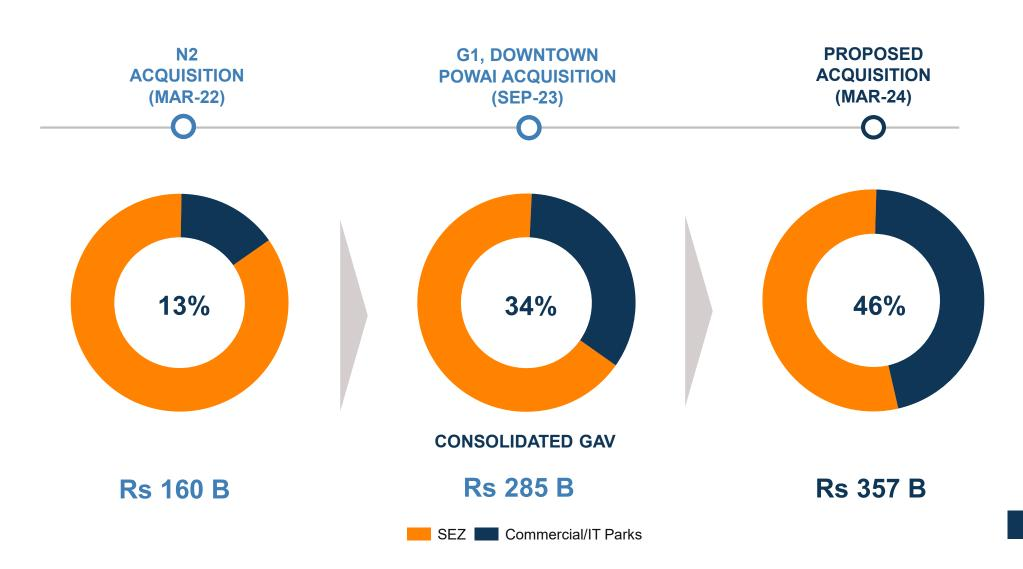
⁽²⁾ Economic Occupancy denotes Effective Economic Occupancy and is inclusive of Income Support.

Enhanced Diversification | Improving Product Mix



Addition of North Commercial Portfolio will improve the share of commercial / IT parks (as % of Consolidated GAV) from 34% to 46%

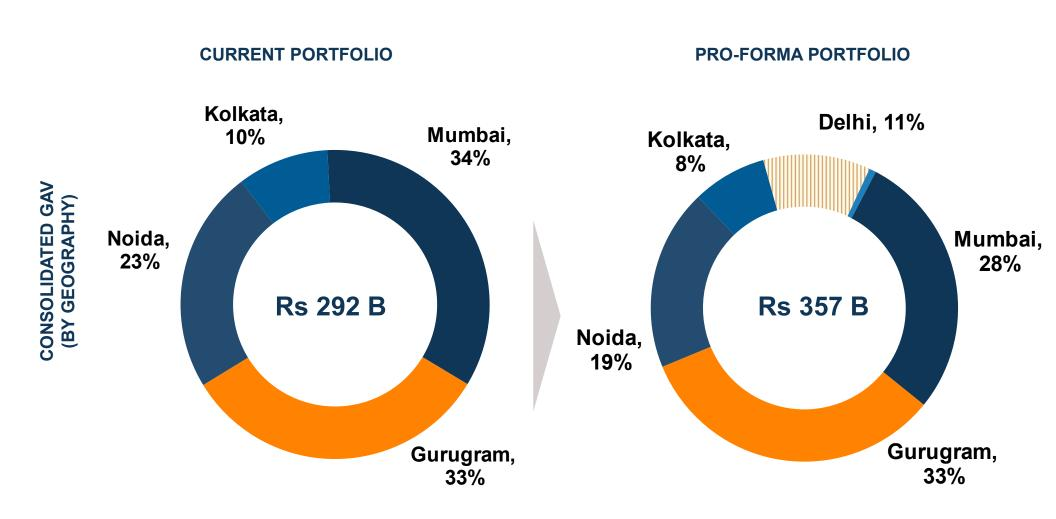
COMMERCIAL / IT PARKS (% OF CONSOLIDATED GAV)



Enhanced Diversification | Entering Delhi



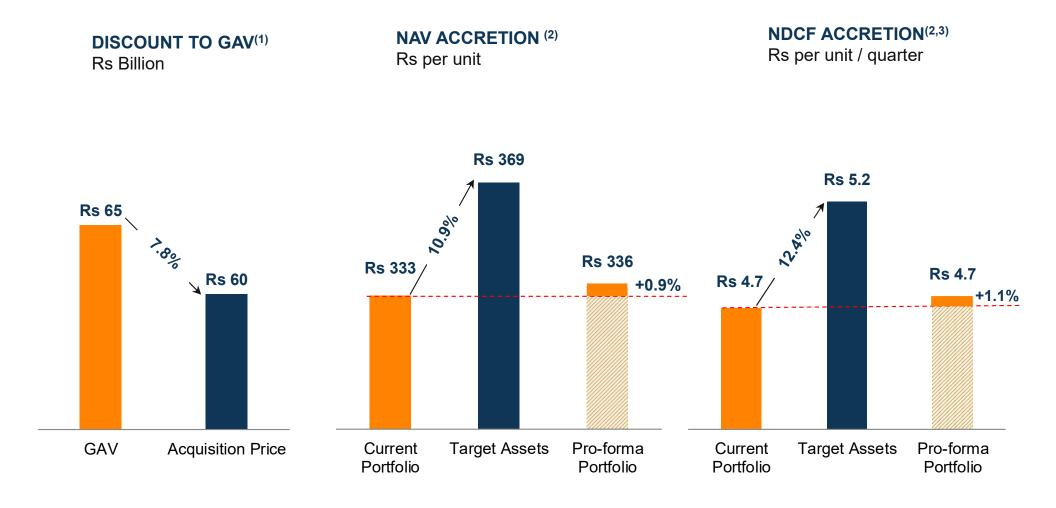
Acquisition will mark entry for Brookfield India REIT in Delhi with a prime front office asset



Accretive Acquisition



Acquisition is at 7.8% discount to GAV⁽¹⁾ and is expected to result in 1.1% NDCF accretion



⁽¹⁾ Based on the independent valuation by L.Anuradha, an IBBI registered valuer.

⁽²⁾ Both NDCF & NAV computed at 50% for Target Assets.

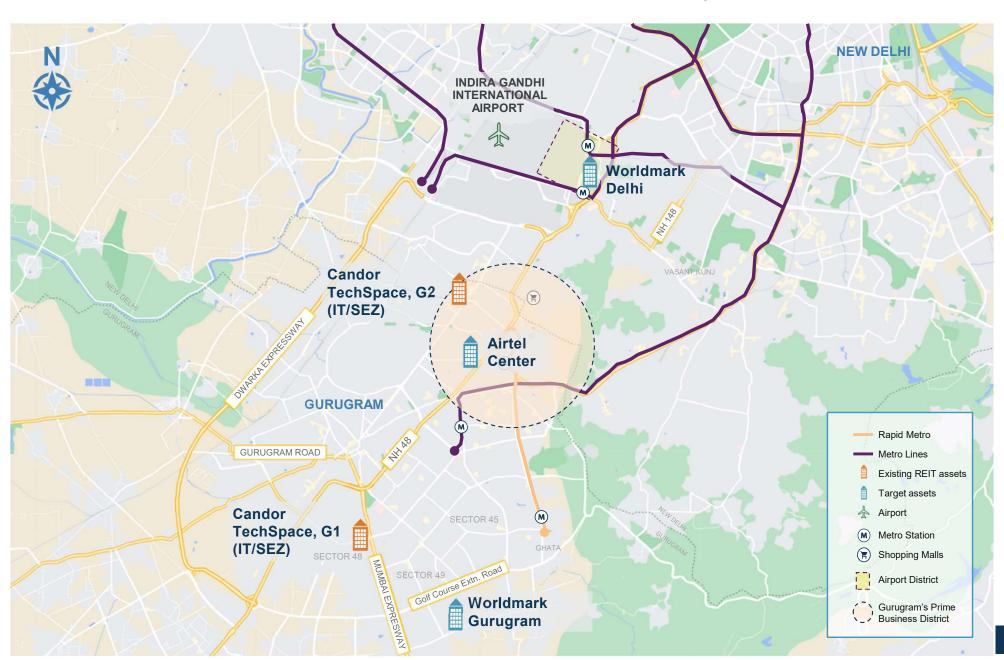
⁽³⁾ For Q4FY24.



Furthering our Presence in Delhi NCR



Assets located in established office micro-markets, with excellent connectivity and best-in-class infrastructure

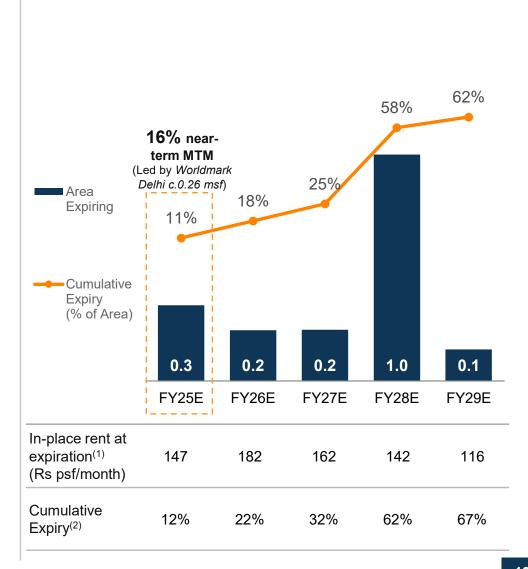


Marquee Tenant Roster



High quality tenancy profile comprising of marquee MNC front offices / headquarters

TOP 10 TENANTS				
Tenant	Industry	% Gross Contracted Rentals	% Leased Area	
airtel	Telecom	18%	20%	
Ernst & Young	Consulting	4%	3%	
₩ MITSUI&CO.	Industrials	3%	2%	
COWRKS	Real Estate and Infrastructure	3%	2%	
SUSTAINABLE & AFFORDABLE ENERGY FOR LIFE	Energy	3%	2%	
Greenlam	Industrials	2%	1%	
Brookfield Properties	Real Estate and Infrastructure	2%	1%	
Member of World Bank Group	BFSI	2%	1%	
Leading Japenese Bank	BFSI	2%	1%	
European Aerospace Giant	Aerospace	2%	1%	
Total		41%	35%	



LEASE ROLLOVER PROFILE

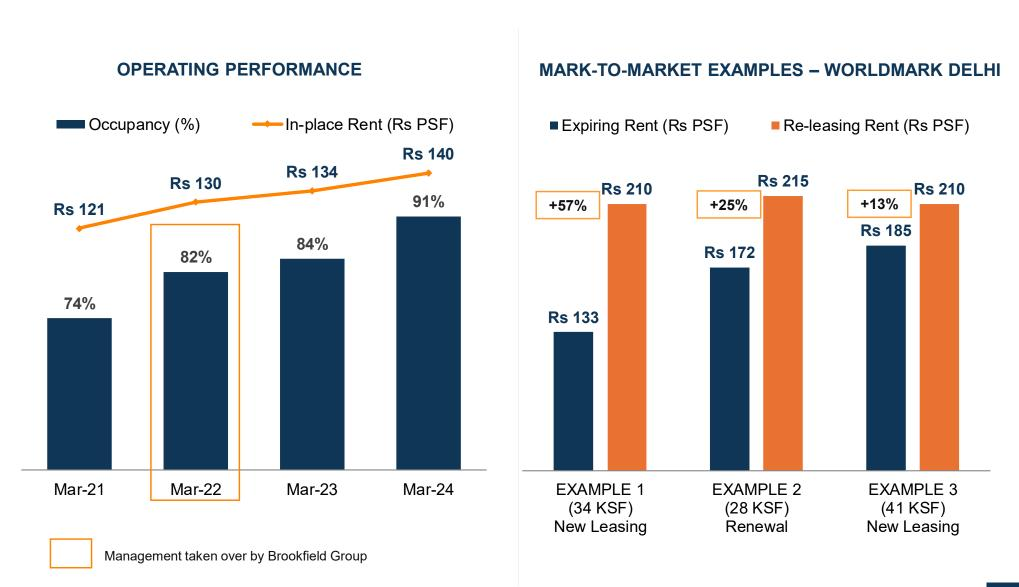
⁽¹⁾ Includes office and retail areas excluding managed office suites (c.49,000 SF).

^{(2) %} of Gross Contracted Rentals.

Strong Operating Track Record



Under Brookfield Group's ownership and management, the Target Assets have seen strong pick-up in leasing volumes and rents



Commitment to ESG



ESG program across the Target Assets has undergone a significant transformation under Brookfield Group's ownership and management

+10%

Improvement achieved in energy use intensity post transition

c.25%

Renewable power in Worldmark Delhi

ZERO Single use plastics in common

100%

areas

Onsite reuse of treated water

AWARDS & RECOGNITION



LEED GOLD(1)



5S DIAMOND RATING1



BEE 5 STAR RATING



ISO 9001 (QUALITY), **ISO 14001 (ENVIRONMENT)** ISO 45001 (HEALTH & **SAFETY) CERTIFIED**

100%

Organic waste composted on-site

100%

Climate risk assessments completed for portfolio

IN PROGRESS



UNIVERSAL ACCESSIBLITY



EXISTING BUILDING (O&M)



NET ZERO WASTE

Acquisition Price Summary



Acquisition is priced at an attractive cap rate of 8.4% / 9.3% cap rate (based on FY2025 / FY2026 NOI⁽¹⁾)

Rs Millions	AMOUNT	PSF
Acquisition Price	Rs 60,000	Rs 18,250
GAV ⁽¹⁾	Rs 65,041	Rs 19,783
Discount to GAV	7.8%	
FY 2025E NOI ⁽¹⁾	Rs 5,036	
FY 2026E NOI ⁽¹⁾	Rs 5,568	
FY 2025E NOI Yield (at 95.3% committed occupancy) (at Acquisition Price)	8.4%	
FY 2026E NOI Yield (at 97.6% committed occupancy) (at Acquisition Price)	9.3%	

⁽¹⁾ GAV / NOI estimate based on the independent valuation by L.Anuradha, an IBBI registered valuer.

Based on NOI estimate.

NDCF Accretion



Rs Millions, except per unit data	Q4-FY2024 Remarks
Reported Net Operating Income (NOI)	Rs 1,147 • OLR run rate ⁽¹⁾ of Rs 5,026 million per annum (3.3 MSF X Rs 140 PSF X 12 Months X 91% Occupancy)
Debt Financing, Working Capital, and Others	 Working capital, G&A expenses; Net debt drawdown for capital expenditure and leasing commissions
Interest cost on External Debt	(673) • Interest cost on post acquisition debt at 8.65% ⁽²⁾
Capital Expenditure	(85) • Capital expenditures and leasing commissions
NDCF (SPV)	Rs 433
NDCF (SPV 50%)	Rs 217 Computed at 50% stake
REIT Management Fees	(2)
NDCF (Brookfield India REIT)	Rs 214

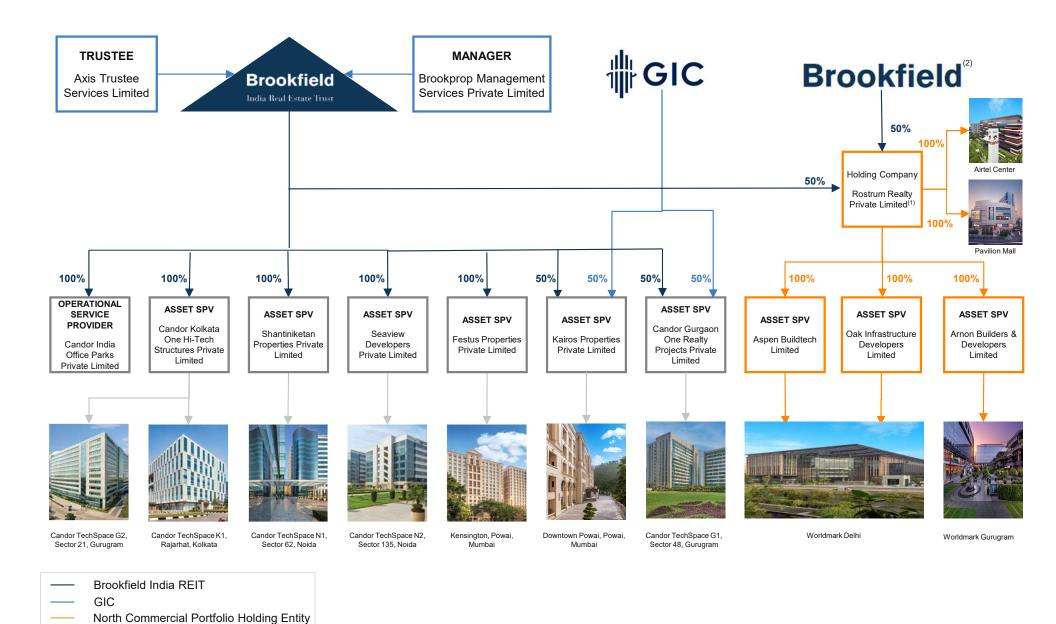
ACCRETION ANALYSIS (PER UNIT)	Current Portfolio	North Commercial Portfolio	Pro-forma Portfolio	% Accretion
NDCF (Rs Millions)	Rs 2,046	Rs 214	Rs 2,261	
# of Units O/S	439	40.9	480	
NDCF PER UNIT	Rs 4.66	Rs 5.24	Rs 4.71	+1.1%

⁽¹⁾ Based on the operating metrics as on March 31, 2024.

⁽²⁾ Based on the indicative terms received from existing lenders. Brookfield India REIT will look to further optimize cost of financing.

Holding Structure (Post Acquisition)





- 1) Two of the portfolio assets Airtel Center & Pavilion Mall are held by Rostrum Realty Private Limited.
- (2) Held by Brookfield Group.

Basis of Presentation of Pro-forma and Certain Other Information



Pro-forma Metrics

In this Transaction Document, Brookfield India REIT presents certain unaudited, pro-forma operational and financial metrics (the "Pro-forma Metrics") as of and for the 12 months ended March 31, 2024, as adjusted to give effect to the North Commercial Portfolio Acquisition, as if it had occurred on January 1, 2024 ("Acquisition Related Event").

The Pro-forma Metrics will vary in case any of the assumptions change, including any changes in the consideration for acquisition of the Target Assets on account of potential closing adjustments. The metrics of the entities/ businesses being acquired have been computed on the same basis as the corresponding metrics of Brookfield India REIT as of/ for the 12 months ended March 31, 2024.

This Transaction Document, specifically the section titled "Information regarding the Target Entity", comprises certain unaudited consolidated financial information of the Target Entity and the Target Subsidiaries as of and for the year ended March 31, 2024 which may be subject to change upon completion of audit, including changes relating to the constituent metrics on account of regrouping and presentation of such metrics. Unaudited consolidated financial information of the Target Entity includes financial information of the Target Subsidiaries as well.

Any metrics referred to in the Transaction Document (including the metrics set out below) in relation to the Pro-forma Portfolio will be deemed to be a part of the Pro-forma Metrics.

- Pro-forma NAV
- Pro-forma NDCF
- Pro-forma NDCF per unit
- Pro-forma Consolidated GAV
- Pro-forma LTV
- Pro-forma Operating Area

The Pro-forma Metrics (including Pro-forma Consolidated GAV) have been calculated assuming 100% stake in the Target Entity, unless otherwise specified. The methodologies used for calculating Pro-forma NDCF and Pro-forma LTV, are in line with the methodologies used for calculating such metrices for the Current Portfolio for the quarter ending March 31, 2024.

The Pro-forma Metrics are presented for illustrative purposes only and do not purport to represent what the actual results of operations would have been if the events for which the adjustments were made had occurred on the dates assumed, nor does it purport to project the results of operations of Brookfield India REIT for any future period or its financial condition at any future date. The future operating results of Brookfield India REIT and the actual outcome of acquisitions of the Target Assets may differ materially from the pro forma amounts set out in this Transaction Document due to various factors, including changes in operating results. Further, the Pro-forma Metrics have not been prepared in accordance with the requirements of Regulation S-X under the U.S. Securities and Exchange Act of 1934, as amended, U.S. GAAP, IFRS or Ind-AS. The resulting Pro-forma Metrics have not been audited or reviewed in accordance with U.S. GAAP, IFRS or Ind-AS.

The Pro-forma Metrics address hypothetical situations and do not represent actual consolidated financial condition of Brookfield India REIT, distributions or results of operations, and is not intended to be indicative of our future financial condition, distributions and results of operations. The adjustments set forth in the Pro-forma Metrics are based upon available information and assumptions that the Manager believes to be reasonable. The rules and regulations related to the preparation of pro-forma financial information in other jurisdictions may vary significantly from the basis of preparation for the pro-forma financial information. Accordingly, the Pro-forma Metrics should not be relied upon as if it has been prepared in accordance with those standards and practices.

Further, the Acquisition Related Event described above is subject to the completion of various conditions and there is no assurance that they will all be successfully completed. In case any of the Acquisition Related Event are not completed, the Pro-forma Metrics presented herein would be entirely incorrect.

Readers should note that a presentation of the Acquisition Related Event, on a pro-forma basis, should not be construed to mean that acquisitions of the Target Assets or the Acquisition Related Event will definitely occur, including as described in this Transaction Document.

It is clarified that SEBI has issued a circular dated December 6, 2023 on the 'Revised Framework for Computation of Net Distributable Cash Flow (NDCF) by Real Estate Investment Trusts (REITs)' pursuant to which the revised framework for computation of NDCF is applicable to us from April 1, 2024.

Industry and Market Data

Unless stated otherwise, industry and market data used in this Transaction Document is based on C&W Research and is confirmed by C&W, who has been engaged by the Manager.

Industry publications generally state that the information contained in such publications has been obtained from publicly available documents from various sources believed to be reliable, but their accuracy and completeness are not guaranteed, and their reliability cannot be assured. The data used in these sources may have been re-classified for the purposes of presentation. Data from these sources may also not be comparable. Such data involves risks, uncertainties and numerous assumptions and is subject to change based on various factors.

The extent to which the market and industry data used in this Transaction Document is meaningful depends on the reader's familiarity with and understanding of the methodologies used in compiling such data. There are no standard data gathering methodologies in the industry in which business of Brookfield India REIT is conducted, and methodologies and assumptions may vary widely among different industry sources.

Certain Other Information

Certain data contained in this Transaction Document, including financial information, has been subject to rounding adjustments. Accordingly, in certain instances, the sum of the numbers in a column, row or table may not conform exactly to the total figure given for that column, row or table, or the sum of certain numbers presented as a percentage may not conform exactly to the total percentage given.

Certain information in this Transaction Document (in particular, the Pro-forma Metrics) has been presented to show the impact of the acquisitions of the Target Assets, for presentation purposes only.

All operating or financial metrics presented in this Transaction Document are as of/ for the 12 months ended March 31, 2024, unless otherwise indicated.

All figures corresponding to year denoted with "FY" are, as of or for the one-year period ending (as may be relevant) 31st March of the respective year. Similarly, all figures corresponding to year denoted with "CY" are, as of or for the one-year period ending (as may be relevant) 31st December of the respective year. Unless specifically mentioned otherwise, any reference to year refers to CY and financial year to FY.